Algal Toxin Strip Test (Microcystins) Finished Drinking Water

1. Collect Sample

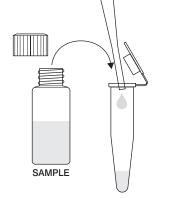


Collect 1 to 2 ml of sample.

2. Transfer

Using the pipette provided, add 7 drops of SAMPLE to the conical, flip-top tube.

(The conical, flip-top tube contains dried reagents.)



3. Shake and incubate



Close the conical, flip-top tube and shake for 30 seconds.

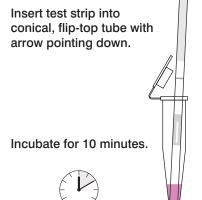


Incubate for 20 minutes.



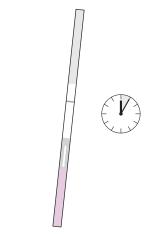
(Dried reagents will dissolve, turning the sample purple.)

4. Test

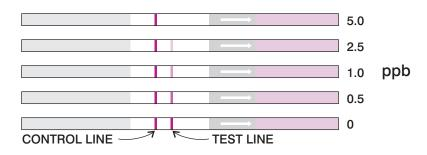


5. Dry

Remove test strip. Lay flat and allow to continue developing for 5 minutes.



6. Interpret



INTERPRET TEST

CONTROL LINE	TEST LINE	INTERPRETATION
NO CONTROL LINE PRESENT	NO TEST LINE PRESENT	INVALID RESULT
CONTROL LINE PRESENT	NO TEST LINE PRESENT	>5 ppb
CONTROL LINE PRESENT	MODERATE INTENSITY TEST LINE PRESENT	BETWEEN 0 AND 5 ppb

For Ordering or Technical Assistance Contact:
ABRAXIS, LLC 54 Steamwhistle Drive, Warminster, PA 18974
Phone: 215-357-3911 Fax: 215-357-5232 www.abraxiskits.com

5 Test: PN 520016 20 Test: PN520017

